


# CX40 Pro LED Display Controller



**Specifications** 

## **Change History**

Document Version	Release Date	Description
V1.0.0	2023-01-12	First release

## Introduction

The CX40 Pro is a 4K LED display controller in the brand-new control system COEX series of Xi'an NovaStar Tech Co., Ltd. (hereinafter referred to as NovaStar). This controller offers rich video input connectors (HDMI 2.0, DP 1.2 and 12G-SDI) and supports 5Gbps output via Ethernet port and 40Gbps remote transmission via optical port.

The CX40 Pro can also work with the brand-new software VMP (Vision Management Platform) to provide a better operation and control experience. Featuring a 5.5-inch touch LCD, it makes user operation and control much easier.

## **Certifications**

CCC, RoHS, CE, FCC, IC

If the product does not have the relevant certifications required by the countries or regions where it is to be sold, please contact NovaStar to confirm or address the problem. Otherwise, the customer shall be responsible for the legal risks caused or NovaStar has the right to claim compensation.

## **Features**

## **Inputs and Outputs**

- 3 types of inputs
  - 2x HDMI 2.0 (with loop through)
  - 1x DP 1.2
  - 2x 12G-SDI (with loop through)
- 12-bit, 10-bit and 8-bit video inputs

## **Advanced Functions**

- 3 independent layers
   Support up to 3x 4K layers and layer priority
   adjustment in Z order.
- Image scaling

Support 3 image scaling modes: custom, pixel to pixel, and snap to canvas

Color Replacement

Support free replacement of any color on the image without affecting the performance of other colors. Replacement of highly saturated colors is recommended for better effect.

14Ch Color Correction

Support precise adjustment to hue, saturation and brightness of black, white and the 12 derived standard colors of the red, green and blue primary colors.

- 3 types of outputs
  - 6x 5Gbps Ethernet ports, load capacity up to 9 million pixels
  - 1x 40Gbps optical port
  - 1x SPDIF digital audio port
- 3 types of controls
  - 1x Genlock signal input (with loop through)
  - 2x Ethernet control ports
  - 1x Auxiliary port
- Curves

Support adjustment to the image RGBW mapping curves.

3D LUT

The 17x17x17 3D LUT .cube files are supported to adjust the video source colors.

Dynamic Booster

Real-time analysis and dynamic adjustment are made to each frame to significantly improve the display contrast and image details for better visual experience, and effectively control and lower the display power consumption, extending the service life of the LED screen.

PAGE

#### Full Grayscale Calibration

Work with NovaStar's high-precision calibration system and the C3200 scientific grade camera to generate unique calibration coefficients for each grayscale, ensuring uniformity of each grayscale and dramatically improving the image quality.

#### HDR

- Support HDR10 and comply with the SMPTE ST 2084 and SMPTE ST 2086 standards.
- Support HLG.

#### Latency

- Support low latency and the controller load capacity is not reduced. The latency at the controller is 0 frame (less than 1 ms) in Send-Only Controller working mode and 1 frame in All-In-One Controller working mode.
- Support additional latency. Zero to two frames of latency can be added at the controller.

## **Device Controls**

Touch LCD

Come with a 5.5-inch 1080p touch LCD. It is sensitive and rugged, allowing users to control the device easily by tapping on the LCD.

VMP software control

The device can be connected to the VMP software to provide easy and convenient operations and smart device management.

#### Frame Rate Adaptive

The controller can be adaptive to various video input frame rates, including decimal frame rates. Custom frame rates are also supported and the step size of fine tuning frame rate is as small as 0.01 Hz.

Two working modes

Support the All-In-One Controller and Send-Only Controller working modes.

- In the Send-Only Controller mode, the latency can be reduced by one frame.
- In the All-In-One Controller mode, the layer and scaling functions are available.
- Display system monitoring

Support monitoring of the device status and screen status. Any fault and alarm information can be reported actively.

Cascading control via Ethernet

The Gigabit Ethernet control ports support TCP/IP protocol and star topology. No switch or router is needed to deploy multiple devices on the same LAN via device cascading as the network switching function is already built in.

## Function Limitations

- The Frame Rate Adaptive function can be achieved when the CX40 Pro works with the CA50E, CA50C and XA50 receiving cards. Currently supported driver ICs include MBI5264, ICND2055, ICND2065, ICND2059 and ICND2069. In addition, the .ncp file generated by the Cabinet Tool from NovaStar must be used.
- The Dynamic Booster function can be achieved when the CX40 Pro works with the CA50E, CA50C and XA50 receiving cards. Before operation, brightness correction by using the CA410-VP427, CA410-P427 or EYE2-400 color analyzer is recommended.
- The Full Grayscale Calibration function can be achieved when the CX40 Pro works with the CA50E, CA50C and XA50 receiving cards.
- Using the HDR function reduces the CX40 Pro load capacity by less than half if the CX40 Pro works with the CA50E, CA50C and XA50 receiving cards. For details, see the Ethernet Port Load Capacity section.

# **Appearance**

## Front Panel

Running Indicator Standby Button



USB 2.0 IPS Hard Touchscreen Knob BACK

Name	Description
Running Indicator	<ul> <li>Solid red: Standby</li> <li>Solid blue: The device is being started.</li> <li>Solid green: The device is running normally.</li> <li>Flashing red: The device is running abnormally.</li> </ul>
Standby Button	<ul> <li>Press the button to power on or power off the device.</li> <li>Hold down the button for 5s or longer to restart the device.</li> </ul>
USB 2.0	<ul> <li>Connect to the USB drive only to export the device diagnostic result.</li> <li>Only the NTFS and FAT32 file systems are supported. Others are not supported.</li> </ul>
IPS Hard Touchscreen	A 5.5-inch 1080p screen used to display the device status, set parameters and send control commands.
Knob	<ul> <li>On the home screen, press the knob to enter the main menu screen.</li> <li>On the main menu screen, rotate the knob to select a menu item or adjust the parameter value. Press the knob to confirm the operation.</li> <li>Hold down the knob and BACK button simultaneously for 5s or longer to lock or unlock the touch screen and buttons.</li> </ul>
BACK	Go back to the previous menu or cancel the current operation.

**PAGE** 

## Rear Panel



Inputs				
Туре	Qty	Description		
HDMI 2.0-1 IN	1	Resolutions	Max resolution: 4096×2160@60Hz Min resolution: 800×600@60Hz	
		Max width/height (Forced)	Max width: 8192 pixels (8192×1080@60Hz)  Max height: 8192 pixels (1080×8192@60Hz)	
		Frame rates	23.98 / 24 / 25 / 29.97 / 30 / 47.95 / 48 / 50 / 59.94 / 60 / 71.93 / 72 / 75 / 100 / 119.88 / 120 / 143.86 / 144 / 240 Hz	
		HDR	Support HDR10 and comply with the SMPTE ST 2084 and SMPTE ST 2086 standards. Support HLG.	
		EDID management	Support standard resolutions, up to 3840×2160@60Hz. Support custom input resolutions.	
		HDCP	HDCP 2.2 compliant, backwards compatible	
		Interlaced signal inputs	Not supported	
HDMI 2.0-2 IN 1		Resolutions	Max resolution: 4096×2160@60Hz Min resolution: 800×600@60Hz	
		Max width/height (Forced)	Max width: 8192 pixels (8192×1080@60Hz)  Max height: 7680 pixels (1080×7680@60Hz)	
		Frame rates	23.98 / 24 / 25 / 29.97 / 30 / 47.95 / 48 / 50 / 59.94 / 60 / 71.93 / 72 / 75 / 100 / 119.88 / 120 / 143.86 / 144 / 240 Hz	
		HDR	Support HDR10 and comply with the SMPTE ST 2084 and SMPTE ST 2086 standards. Support HLG.	
		EDID management	Support standard resolutions, up to 3840×2160@60Hz. Support custom input resolutions.	
		HDCP	HDCP 2.2 compliant, backwards compatible	
		Interlaced signal inputs	Not supported	

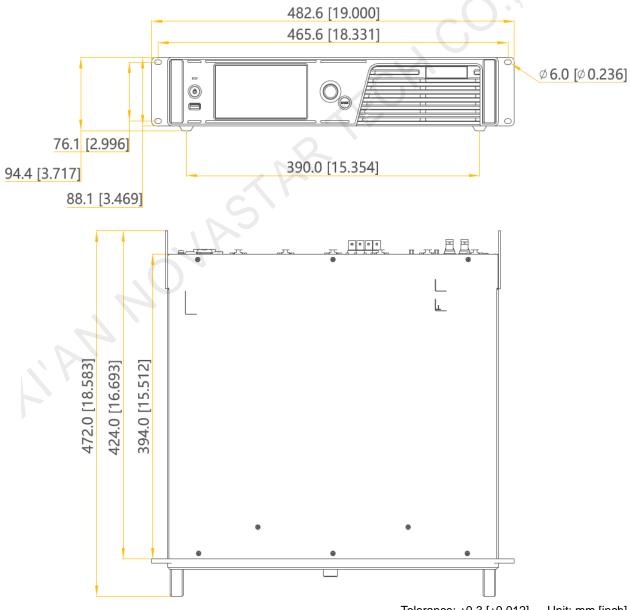
DP 1.2	1 Resolutions Max resolution: 4096×2160@60Hz Min resolution: 800×600@60Hz			
		Max width/height Max width: 8192 pixels (8192×1080@60Hz) (Forced) Max height: 8192 pixels (1080×8192@60Hz)		
		Frame rates 23.98 / 24 / 25 / 29.97 / 30 / 47.95 / 48 / 50 / 59.94 / 6 71.93 / 72 / 75 / 100 / 119.88 / 120 / 143.86 / 144 / 24		
		EDID management Support standard resolutions, up to 3840×2160@60H Support custom input resolutions.		
		HDCP 1.3 compliant		
		Interlaced signal inputs	Not supported	
12G-SDI IN	DI IN 2 Standards		Support ST-2082 (12G), ST-2081 (6G), ST-424 (3G) and ST-292 (HD) standard video inputs. Support 3G-Level A/Level B (DS mode).	
		Resolutions	Max resolution: 4096×2160@60Hz	
		Frame rates	Support frame rates up to 60 Hz.	
		Others	Belden 12G SDI standard cables are recommended. Cables up to 50 meters are supported.	
Outputs				
Туре	Qty	Description	2	
Ethernet ports 1–6	6	<ul> <li>5Gbps Ethernet ports</li> <li>Max device load capacity: 9 million pixels</li> <li>The maximum load capacity per port is as follows. For details, see the Ethernet Port Load Capacity section.</li> <li>8bit@60Hz: 2,592,000 pixels</li> <li>10bit@60Hz: 2,073,000 pixels</li> <li>12bit@60Hz: 1,728,000 pixels</li> </ul>		
Optical port	1	40Gbps optical port		
HDMI 2.0 LOOP	2	HDMI loop through. Up to 8 devices can be cabled in one loop.		
12G-SDI LOOP	2	SDI loop through. Up to 8 devices can be cabled in one loop.		
SPDIF OUT	1	A digital audio output (Reserved)		
Controls				
Туре	Qty	Description		
ETHERNET	2	Gigabit Ethernet control por	rts. Support TCP/IP protocol and star topology.	

GENLOCK	1	A pair of Genlock signal connectors. Support Bi-Level and Tri-Level.  IN: Accept the sync signal.  LOOP: Loop the sync signal.  For standard Genlock signal generators, up to 20 CX40 Pro devices can be cascaded.
AUX	1	An auxiliary port that connects to the central control device (RS232) (Reserved)
Power		
100-240V~, 50/60Hz, 1.5A	1	An AC power input connector and switch



The width of HDMI and DP input sources must be an integer multiple of eight. In addition, the maximum input resolution and maximum width and height must be obtained by setting the graphics card.

## **Dimensions**



Tolerance: ±0.3 [±0.012] Unit: mm [inch]

# **Product Specifications**

Electrical Specifications	Power supply	AC 100-240V~, 50/60Hz, 1.5A		
	Power consumption	105 W		
Operating Environment	Temperature	-10°C to +45°C		
	Humidity	0% RH to 80% RH, non-condensing		
Storage Environment	Temperature	−30°C to +80°C		
	Humidity	0% RH to 95% RH, non-condensing		
Physical Specifications	Dimensions	482.6 mm × 94.4 mm × 472.0 mm		
	Net weight	8.1 kg		
	Gross weight	11.1 kg  Note: It is the total weight of the product, accessories, and packing materials packed according to the packing specification		
Packing Information	Packing box	660.0 mm × 570.0 mm × 210.0 mm, kraft paper box 408.0 mm × 290.0 mm × 50.0 mm, white cardboard box		
	Accessory box			
• 1x Ethernet ( • 1x HDMI cab • 1x DP cable		<ul> <li>1x Power cord</li> <li>1x Ethernet cable</li> <li>1x HDMI cable</li> <li>1x DP cable</li> <li>1x Certificate of Approval</li> </ul>		
IP Rating	IP20 Please prevent the pr	roduct from water intrusion and do not wet or wash the product.		
Noise Level (typical at 25°C/77°F)	45 dB (A)			

The amount of power consumption may vary depending on various factors such as product settings, usage, and environment.

# **Video Source Specifications**

Input	Bit Depth	Color Space/Sampling	Max Input Resolution
HDMI 2.0-1	8bit	RGB 4:4:4	4096×2160@60Hz
		YCbCr 4:4:4	8192×1080@60Hz
		YCbCr 4:2:2	
	10bit/12bit	RGB 4:4:4	4096×2160@30Hz
		YCbCr 4:4:4	4096×1080@60Hz
		YCbCr 4:2:2	4096×2160@60Hz

Input	Bit Depth	Color Space/Sampling	Max Input Resolution
HDMI 2.0-2	8bit	RGB 4:4:4	4096x2160@60Hz
		YCbCr 4:4:4	8192×1080@60Hz
		YCbCr 4:2:2	
	10bit	RGB 4:4:4	4096x2160@30Hz
		YCbCr 4:4:4	4096×1080@60Hz
		YCbCr 4:2:2	4096×2160@60Hz
DP 1.2	8bit	RGB 4:4:4	4096×2160@60Hz
		YCbCr 4:4:4	8192×1080@60Hz
		YCbCr 4:2:2	
	10bit/12bit	RGB 4:4:4	4096x2160@30Hz
		YCbCr 4:4:4	4096×1080@60Hz
		YCbCr 4:2:2	4096×2160@60Hz
12G-SDI	10bit	YCbCr 4:2:2	4096×2160@60Hz



The width of HDMI and DP input sources must be an integer multiple of eight, and the maximum input resolution must be obtained by setting the graphics card.

## **Ethernet Port Load Capacity**

When the CX40 Pro works with the CA50E, CA50C and XA50 receiving cards, the formula of calculating the load capacity per Ethernet port and the detailed parameters are as follows.

- 8bit: Load capacity × 24 × Frame rate < 5G × 0.75
- 10bit: Load capacity  $\times$  30  $\times$  Frame rate < 5G  $\times$  0.75
- 12bit: Load capacity  $\times$  36  $\times$  Frame rate < 5G  $\times$  0.75

Max Load Capacity per Ethernet Port (Pixels)				
Frame Rate / Bit Depth	8bit	10bit	12bit	
24 Hz	6,480,000	5,182,500	4,320,000	
25 Hz	6,220,800	4,975,200	4,147,200	
30 Hz	5,184,000	4,146,000	3,456,000	
50 Hz	3,110,400	2,487,600	2,073,600	
60 Hz	2,592,000	2,073,000	1,728,000	
120 Hz	1,296,000	1,036,500	864,000	
144 Hz	1,080,864	864,441	720,576	
240 Hz	648,000	518,250	432,000	

www.novastar.tech

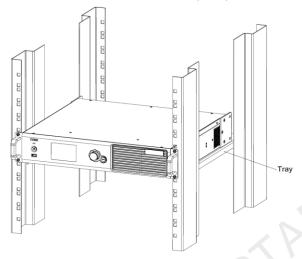
## **Notes and Cautions**

## **Notes for Battery**

- The battery is not intended to be replaced.
- Disposal of a battery into fire or a hot oven, or mechanically crushing or cutting of a battery can result in an explosion.
- Leaving a battery in an extremely high temperature surrounding environment can result in an explosion or the leakage of flammable liquid or gas.
- A battery subjected to extremely low air pressure may result in an explosion or the leakage of flammable liquid or gas.

## Notes for Installation

When the product needs to be installed on the rack, 4 screws at least M5\*12 should be used to fix it. The rack for installation shall bear at least 32.4kg weight.



- Elevated Operating Ambient If installed in a closed or multi-unit rack assembly, the operating ambient temperature of the rack environment may be greater than room ambient. Therefore, consideration should be given to installing the equipment in an environment compatible with the maximum ambient temperature (Tma) specified by the manufacturer.
- Reduced Air Flow Installation of the equipment in a rack should be such that the amount of air flow required for safe operation of the equipment is not compromised.
- Mechanical Loading Mounting of the equipment in the rack should be such that a hazardous condition is not achieved due to uneven mechanical loading.
- Circuit Overloading Consideration should be given to the connection of the equipment to the supply circuit and the effect that overloading of the circuits might have on overcurrent protection and supply wiring. Appropriate consideration of equipment nameplate ratings should be used when addressing this concern.
- Reliable Earthing Reliable earthing of rack-mounted equipment should be maintained. Particular attention should be given to supply connections other than direct connections to the branch circuit (e.g. use of power strips).

## **FCC Caution**

Any changes or modifications not expressly approved by the party responsible for compliance could void the user's authority to operate the equipment.

This device complies with part 15 of the FCC Rules. Operation is subject to the following two conditions: (1) This device may not cause harmful interference, and (2) this device must accept any interference received, including interference that may cause undesired operation.

Note: This equipment has been tested and found to comply with the limits for a Class A digital device, pursuant to part 15 of the FCC Rules. These limits are designed to provide reasonable protection against harmful interference when the equipment is operated in a commercial environment. This equipment generates, uses, and can radiate radio frequency energy and, if not installed and used in accordance with the instruction manual, may cause harmful

interference to radio communications. Operation of this equipment in a residential area is likely to cause harmful interference in which case the user will be required to correct the interference at his own expense.

## **Others**

This product can only be placed horizontally. Do not mount vertically or upside-down.

This is Class A product. In a domestic environment, this product may cause radio interference in which case the user may be required to take adequate measures.

www.novastar.tech

### Copyright © 2023 Xi'an NovaStar Tech Co., Ltd. All Rights Reserved.

No part of this document may be copied, reproduced, extracted or transmitted in any form or by any means without the prior written consent of Xi'an NovaStar Tech Co., Ltd.

#### **Trademark**

NOVA STAR is a trademark of Xi'an NovaStar Tech Co., Ltd.

#### Statement

Thank you for choosing NovaStar's product. This document is intended to help you understand and use the product. For accuracy and reliability, NovaStar may make improvements and/or changes to this document at any time and without notice. If you experience any problems in use or have any suggestions, please contact us via the contact information given in this document. We will do our best to solve any issues, as well as evaluate and implement any suggestions.

Official website www.novastar.tech Technical support support@novastar.tech